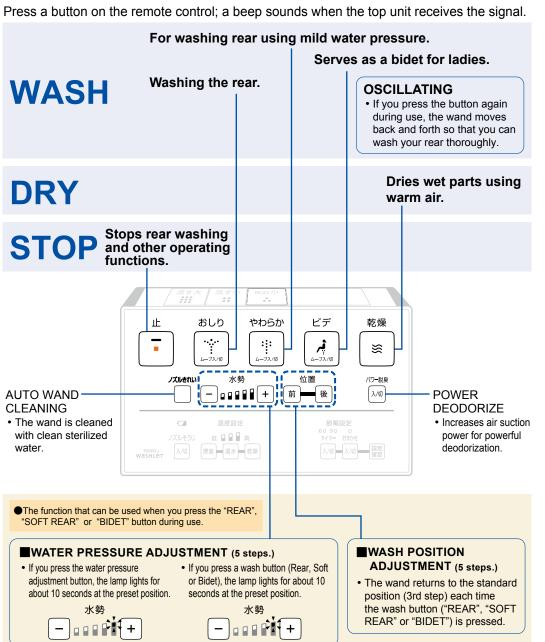
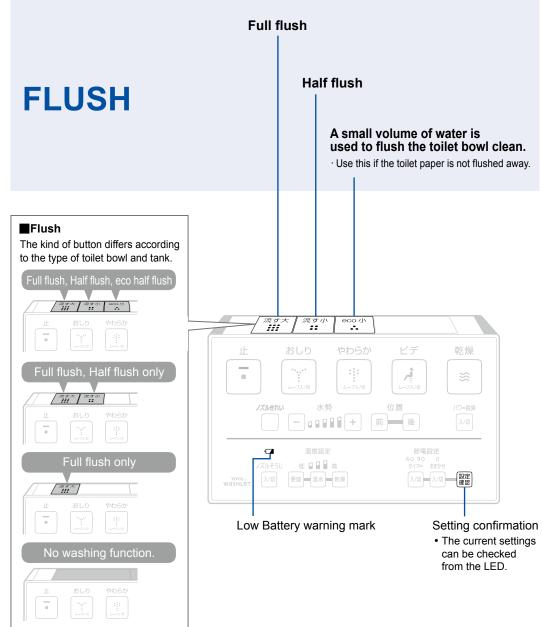


◆"Washlet"is a registered trademark of TOTO.

Standard Use

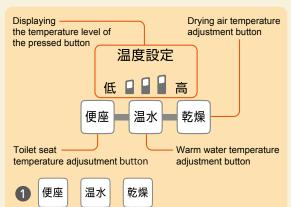




How to Use

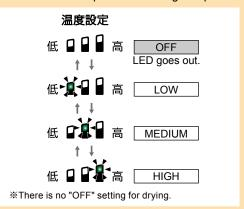
Temperature Adjustment

Temperature can be changed to "Warm Water", "Toilet Seat" and "Warm Air" (only models equipped with warm air dryer)



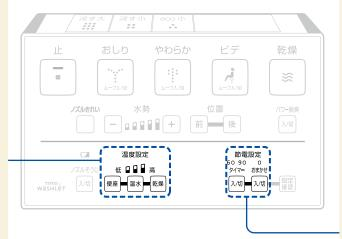
Press the button of the temperature you want to change.

2 Press the button selected in step 1 repeatedly until a desired temperature level lights up.



If the button is not pressed for about 10 seconds, the temperature adjustment LED will go off, but the setting will be retained.

If the temperature adjustment LED goes out before the setting is completed, start all over again at step 1.



Energy-Saving Features

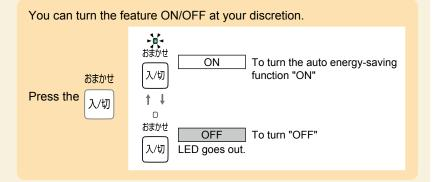
Recommended energy-saving!

Default setting "ON"

AUTO ENERGY-SAVING FUNCTION

The Washlet memorizes the time slot when the toilet is used less frequently and lowers the toilet seat temperature automatically to save energy.

*It takes approximately 10 days to determine the time slot where the toilet is used less frequently.



ENERGY-SAVING TIMER

Once set, the toilet seat heater turns off everyday at that time to save energy. (The energy-saving time period can be set to 6 or 9 hours.)

